# Marks The Spot

VIE STIED

# FIVE SURPRISING APP

ALCON]

ITI

Reod

Vaint

RTE

### TABLE OF CONTENTS

Chapter 1: Introduction	3
Chapter 2: Partner Program	8
Chapter 3: Become A Seller	12
Chapter 4: Playing Games	15
Chapter 5: Subscription Boxes	19
Chapter 6: Host Workshops	23
Chapter 7: Bonus Brainstorm	26
Chapter 8: Wrapping Up	29

# Morks The Spot

VIE STIED

# CHAPTER 1

NATUR!

LILI

Deod

Nami

DATE

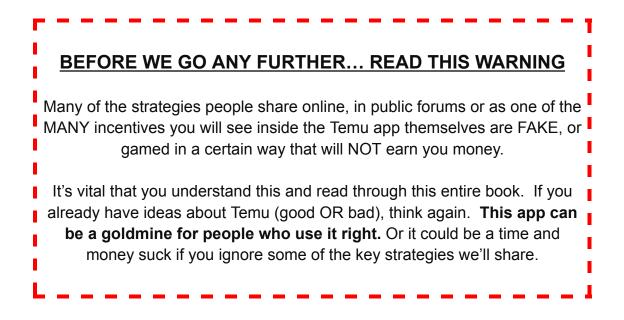
## **Chapter 1: Introduction**

Welcome to "X Marks the Spot, Five Surprising App Money Hacks Revealed."

If you've ever dreamt of turning your passion into a profitable venture, you're in the right place. This book is your guide to uncovering effective ways to make money online using an app millions of people are using regularly, called Temu.

#### What Is Temu?

Before we dive into any of the specific strategies, let's take a moment to introduce the shopping app that took the world by storm.



Launched in September 2022 by PDD Holdings, Temu has quickly become a favorite among entrepreneurs and creative minds. This revolutionary platform offers a treasure trove of opportunities, designed to help users monetize their skills and passions in innovative ways.

Temu isn't just another shopping app; it's a user-driven marketplace where you're able to get products dirt cheap. Sometimes the products are crappy, but if you know where and how to look there are some incredible finds available.

As a marketer - here are a few reasons you might find and see the potential of Temu so very exciting...

- 1. **Rapid Growth:** Temu's gross merchandise volume (GMV) surged from \$3 million in September 2022 to an impressive \$15.1 billion by the end of 2023. It's projected Temu will double its GMV to \$30 billion in 2024.
- 2. **Global Reach:** Operating in 48 countries across North America, Europe, the Middle East, Southeast Asia, and Latin America, Temu has become a global phenomenon
- 3. **Massive User Base:** By the end of 2023, Temu had over 100 million active users in the United States alone growing by 40M a month so far this year too
- 4. **High Engagement:** Temu has been the most downloaded shopping app in the US, surpassing even giants like Amazon and Shein
- 5. **Marketing Prowess:** Temu gained widespread attention with high-profile marketing campaigns, including a \$21 million ad spend during the 2024 Super Bowl

#### Why This Book?

In this book, we will explore five unique and effective strategies to earn income using Temu.

Each of these strategies will reveal hints and tips you can't afford to ignore.

Simply downloading the app and thinking you can work it out yourself is a recipe for disaster. They're system is highly gamified, pushing you to buy (they have it down to an art!) and share... and many of the vendors use bots to generate fake comments and reviews. It's a little bit 'wild west' out there...

However, in this report we wanted to bust through a lot of those challenges and break down the REAL earning potential for this app - and help you avoid the pitfalls.

Here are some of the strategies we'll cover:

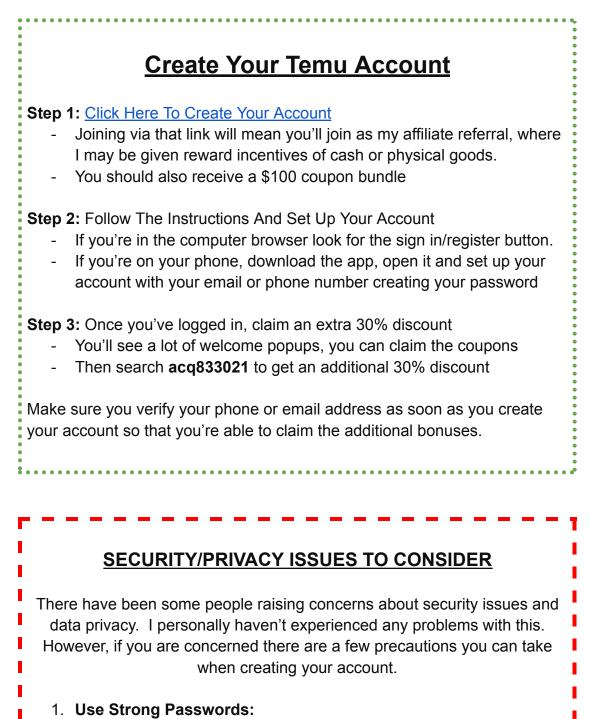
- Partner/Affiliate Program: Earn by promoting Temu products.
- Becoming a Seller: Set up your own store and sell directly on Temu.
- Earning through Games: Discover how to monetize your gaming skills.
- **Creating Subscription Boxes**: Curate and sell themed boxes with Temu products.

• **Hosting Workshops**: Use Temu products to run engaging and profitable workshops.

• Bonus Methods: Uncover additional innovative income streams.

#### Get Ready to Dive In

Now that you're excited about the potential of Temu, it's time to get started. If you don't have an account yet, follow these simple steps to create one – it's free and only takes a few minutes. If you already have an account, you can skip this step.



Create a strong password with at least 10 characters, including a mix

	_	of letters, numbers, and special symbols. This reduces the risk of unauthorized access to your account .	T
	Ζ.	Verify Vendors:	
÷.		Before making a purchase, check the reviews and ratings of the	
•		vendor. We'll cover this more in the book later.	•
	3.	Secure Payment Methods:	
1		Use secure payment methods like PayPal or virtual cards offered by	ī.
		your bank. These methods provide an extra layer of security by not	
÷.		directly sharing your card details with the vendor	
•			
L	_		L

Once you've got your account created you're ready to dive into any of the strategies that appeal to you. Get that account ready and let's get going!

# Morks The Spot

VIE STIED

# CHAPTER 2 PARTNER PROGRAM

MARINI!

LILI

Reod

Vam

ADJE

### **Chapter 2: Partner Program**

#### Temu's Partner Program, How It Works & Vital Tips

The first technique I want to share with you is one of the simplest and most challenging at the same time. Temu has created a very attractive affiliate program.

BUT... the requirements for getting paid are complicated, resulting in 99% of people who try and do this... failing (maybe more!). The aim of this chapter is to give you the tips to nudge you closer to that winning 1% that get paid for each signup AND a 20% commission of any sales made by the referral.

To be an affiliate of Temu you FIRST need to have a Temu account. THEN you can sign up to be an affiliate. It's the same system, same login etc but different page.

Create Your Temu Partner Account
<ul> <li>Step 1: If you haven't joined yet, <u>Click Here To Create Your Account</u></li> <li>You need an account FIRST before you can get the partner program</li> </ul>

Step 2: Request to join the Temu Partner Program here

- You'll be notified in 2-3 business days. Sometimes it happens instantly but wait if you're not approved immediately.

Step 3: Once you're approved login here to get your link

This will be the link you can use to share and send people to sign up.

There are some huge benefits to the program:

- You can get a link and share it, simply and easily
- You're able to offer incentives (big coupon packs)
- You don't need a website
- Big rewards (up to 20% commissions + signup bonuses)

#### Ways to Make Money With This Method

**Share your affiliate link on social media, blogs, and email newsletters:** Temu provides a variety of promotional materials, including banners, coupons, and text links, which can be shared across different platforms to attract potential buyers. Some channels that work well include Facebook groups, Instagram posts, Twitter, and even discussion forums like Reddit - or Quora.

One technique i've seen a lot of on TikTok and Instagram is unboxing videos, where you can show what you've purchased (if you buy something) and then share a link.

#### Create engaging content that highlights Temu products and their benefits:

Crafting high-quality content such as product reviews, how-to guides, and unboxing videos can significantly boost your affiliate marketing efforts. This not only drives traffic but also enhances credibility and trust among your audience - and lets you claim any of your purchases as a tax write off too (just check with your accountant of course, but most places will allow you do to this)

**Use Temu's promotional materials:** The affiliate dashboard offers ready-made marketing resources which can be tailored to your audience. Regularly updating your promotional content and aligning it with current trends and exclusive offers from Temu can lead to higher engagement and conversions

**Track your performance and optimize your strategies for higher earnings:** Temu provides robust tracking and reporting tools that allow affiliates to monitor their clicks, conversions, and commissions in real-time. Analyzing this data helps in understanding what works best and adjusting strategies accordingly for optimal performance

Another method is that if you purchase the PLR license for X Marks The Spot, you'll get the ability to edit and sell this report you're reading, with your own links. So you can help other people learn AND grow your own referral business at the same time. => <u>Find out more about this program here</u>

#### Why This Works Well...

- **Competitive Commission Rates:** Temu offers up to 20% commission, which is higher than many other affiliate programs like Amazon Associates
- **Bonuses and Rewards:** Affiliates can earn additional bonuses for app downloads and reaching specific sales milestones, making the program more rewarding and engaging
- **Wide Product Range:** The extensive catalog of Temu products allows you to target various niches, enhancing your potential reach and income

#### Important Notes Re: Partner Program

The affiliate/referral program offers some great incentives but there are a few things you need to watch for, to make sure you don't get caught in their 'fine print' - and actually get the commissions you're working for

- 1. **Use The Right Link.** The share link in the app will be different to the link to invite on the Temu partner page. Make sure you share the one from the partner page to earn your potential 20% commissions
- Commission Structure. While Temu advertises commissions of up to 20%, the actual rates vary significantly. You earn 20% on products over \$100, 10% on products between \$50 and \$99.99, and only 5% on products under \$50.
- 3. Payment Release: You need to reach \$20 before you can get paid.

# Marks The Spot

VIE STIED

# CHAPTER 3 BECOME A SELLER

MARINI

LILI

Reod

Vam

ADJE

### **Chapter 3: Become A Seller**

In this section we'll guide you through getting set up as a seller on Temu and making your own store, so that you can sell products in this mega marketplace.



If you do have a registered business and the ability to manufacture and provide products in bulk, then this might be a great chance to get A LOT of customers, here's how to do it.

#### Ways to Make Money

List your products on Temu and reach a broad customer base: Setting up your seller account on Temu is the first step. Visit Temu's website or mobile app and register as a seller by providing essential details such as your email, password, store name, phone number, and address. Verify your identity with government ID proof, and once approved, you can start listing your products.

**Take advantage of Temu's marketing tools to boost your product visibility:** Use Temu's advertising and marketing tools to increase your store visibility. Promote your best-selling items, participate in sales events, and leverage product ads for sponsored visibility. This will help you attract more buyers and increase your sales

**Use Temu's analytics to understand your sales trends and customer preferences:** Temu provides robust tracking and reporting tools that allow you to monitor your sales performance, customer behavior, and market trends. By analyzing this data, you can optimize your product listings and marketing strategies to better meet customer needs and increase your sales **Offer competitive pricing and promotions to attract more buyers:** Pricing your products competitively is crucial on Temu, as the platform is known for its deep discounts. Regularly review and adjust your pricing based on market demand and competition. Additionally, running promotions and offering discounts can help clear older inventory and attract new buyers

#### Step-by-Step Guide to Becoming a Temu Seller:

- 1. **Register Your Account:** Sign up on the Temu website or app as a seller, providing your business details and verifying your identity Signup Link Is Here: <u>https://www.temu.com/seller-signup</u>
- 2. List Your Products: Gather product information such as high-quality images, detailed descriptions, and competitive pricing. Use keywords in your listings to improve search visibility
- 3. **Fulfill Orders:** Ensure timely and secure shipping by following Temu's packaging guidelines and updating tracking information promptly. Fast order processing helps maintain customer satisfaction
- 4. **Promote Your Store:** Use Temu's built-in marketing tools and run off-site campaigns to drive traffic to your store. Engage with customers through excellent customer service and encourage positive feedback

#### Managing Payments:

Temu facilitates secure payment processing and ensures timely payouts to sellers. You can link your bank account or use PayPal for withdrawals. Payments are transferred based on your preset schedule and minimum threshold

#### **Best Practices for Success:**

- **Research Trends:** Use Temu's category rankings and competitor analysis to identify high-demand products.
- **Optimize Listings:** Ensure your product titles, descriptions, and images are optimized for visibility and conversion.
- **Customer Service:** Provide excellent customer service to build trust and encourage repeat purchases.
- Scale Your Store: Regularly add new products, run promotions, and use analytics to scale your operations effectively.

Again, this isn't for everyone - but if you're in the position to move a lot of items this might be a great opportunity for you to explore some more. Happy selling!

# Morks The Spot

VIE STIED

TOTOL

# CHAPTER 4

Makunl

LILI

Deod

Nami

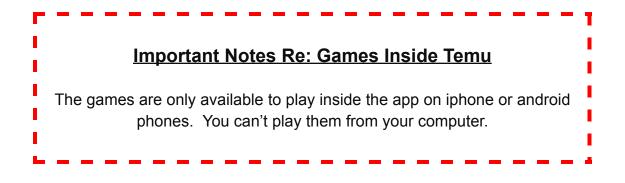
ADJE

## **Chapter 4: Playing Games**

One thing you'll discover about Temu pretty quickly is that the ENTIRE thing is gamified.

Which is good - and not so good.

A lot of people online will hype you into believing you can get a TON of free stuff with virtually no effort. Trust me, there is effort. I mean, it's not manual labor, but in order to claim the prizes you need to put in the time (or be really good at sharing your link).



In this chapter we'll break down the games, so you can understand how they work, how to win them and what to expect, as well as a few tips you can do to be as efficient as possible to get the best rewards.

### Game #1: Fishland

Fishland is an engaging game where players manage an aquarium, feeding fish and completing tasks to earn rewards. The game's main objective is to accumulate fish food and progress through various levels, earning prizes along the way.

How To Access: You can search for 'fishland' in the search bar

#### **Techniques and Strategies:**

- 1. Daily Engagement:
- Log in daily to receive fish food and complete tasks.
- Participate in daily activities like sharing the game, browsing the shop, and feeding fish during meal times to maximize food accumulation.`

#### 2. <u>Referrals:</u>

- Invite friends to join Temu. New user referrals can earn you significant bonuses (e.g., 600 grams of fish food)
- Use Facebook and Reddit groups to find and share referral codes, focusing on active players to ensure steady food supplies.
- 3. <u>Strategic Gameplay:</u>
- Feed fish during specific reward periods.
- Time treasure chest usage to optimize benefits, such as starting around noon to maximize your code-sharing window.
- Save fish food for ranking competitions and avoid feeding all at once to maintain a steady supply.
- 4. Advanced Tips:
- Engage in versus battles strategically, accepting minimum rewards if a win seems unlikely.
- Consistently play for about 30 minutes daily to optimize progress.
- Collect shells and other in-game resources to aid in winning.
- Login for the meal rewards (30 food items each)
- You 'can' click share with a friend, share it on messenger and send it to yourself and this will count as a share so you don't actually need to share with anyone.
- About 20% through the game you'll get the option to switch your prizes. It comes up with suggestions based on what you've been looking at or adding to your cart.
- 5. Patience and Long-Term Play:
- Expect slow progress, especially in later stages. Winning can take up to three to ten weeks. The 'season' lasts for approx 160 days, so you have time to pop in and feed your fish.
- Maintain consistent daily play and efficient feeding strategies to speed up your progress.
- You DO NOT have to buy or share anything, even when they get super aggressive with the popups. Just keep closing them and feeding your fish and eventually you'll get to the reward.

### Game #2: Farmland

For farmland, the approach is pretty similar to Fishland - but instead of fish it is a farming simulation game where players grow crops, raise animals, and manage their farms to earn profits.

How to Activate or Start Farmland: search for 'Farmland' Techniques and Strategies:

- **Efficient Farming**: Focus on growing high-value crops and raising profitable animals.
- Daily Rewards: Log in daily and complete tasks to earn rewards.
- **Resource Management**: Upgrade your farming equipment and facilities to improve productivity and profits.

### More Games: Redeem Cash, Lucky Flip Etc

There are a lot of other 'games' that will popup as you login. They're not really games as there is no element of risk or chance or skill involved.

Every person that gets the popup will see the exact same offer, just slightly adjusted for your personal account - but you'll all get the same thing.

If the offer looks good and there's something in your cart you want, then grab it - but remember, offers like this will ALWAYS come - like... ALWAYS, so don't feel too stressed if you can't make the requirements, there will always be another time.

# Merks The Spot

VIE STIED

# CHAPTER 5 SUBSCRIPTION BOXES

Netun]

LILI

Reod

Vaint

DUTE

## **Chapter 5: Subscription Boxes**

Welcome to the Subscription Boxes chapter! This is my favorite method, especially if you have a hobby you love and like to buy a few little bits and pieces (quite cheap) and that is how to create and sell curated subscription boxes on Temu.

Subscription boxes are a popular way to provide customers with a variety of themed products on a regular basis. By offering unique and desirable subscription boxes, you can build a steady income stream, especially once you get things dialed in.

## Ways to Make Money With Subscription Boxes

#### STEP 1: Research, Curate & Create

- **Identify Your Niche:** Start by selecting a niche market with specific needs or interests. This could range from eco-friendly beauty products to gourmet snack boxes or hobby-specific items like watercolor painting supplies.
- **Source High-Quality Products:** Use Temu to find affordable yet high-quality products that fit your chosen theme. Combining multiple inexpensive items can create a unique and comprehensive product offering. Use your coupons and special discount deals to reduce the outlay costs even further.
- Personal Passion: Focus on a hobby or interest you are passionate about. This
  personal involvement helps in better curation and marketing. For example, if you
  are into watercolor painting, you can create boxes that include brushes, paints,
  and paper sourced from Temu.

### **Buying Products From Temu**

Temu has a bit of a 'rough' reputation, with many people thinking you can ONLY get cheap and nasty quality products there. This couldn't be further from the truth if you know where and how to look.

#### Read Product Reviews & Ratings:

One of the most crucial steps when buying products from Temu is to thoroughly read product reviews and ratings. These reviews provide insights from other customers who have purchased and used the product, offering valuable information about the product's quality, durability, and performance. High ratings and positive reviews often indicate a reliable product, while low ratings and negative reviews can serve as red flags.

#### How to Do It Well:

- **Click to View All Reviews:** When on the product page, click to view all available reviews.
- Filter by Rating: Use the filter option to sort the reviews by rating.
- **Look for Low Ratings:** Specifically, check the 1-star and 2-star ratings to see what real people are saying about the product.
- Pay Attention to Recurring Complaints: Notice if there are recurring issues or specific problems mentioned across multiple reviews.
- Check Detailed Feedback: Look for detailed feedback and customer-uploaded photos to get a better sense of the product's actual quality and performance.
- Weigh Pros and Cons: Consider both positive and negative reviews to make an informed decision about the product.

#### STEP 2: Promote Your Subscription Boxes on Various Platforms:

- **Social Media Marketing:** Utilize social media platforms to build awareness and attract subscribers. Create engaging content, run targeted ads, and use influencers to reach a wider audience.
- **Prelaunch Campaigns:** Build anticipation for your subscription box by running prelaunch campaigns. Use teasers, early-bird discounts, and exclusive sneak peeks to gather initial subscribers before the official launch.
- **Email Marketing:** Build an email list of potential customers and keep them engaged with regular updates, offers, and exclusive content. Personalized emails can significantly increase conversion rates.

#### STEP 3: Offer Value with Exclusive Items and Early Access:

Once you're starting to build a following, you can expand further to offer things like:

- **Exclusive Products:** Include items in your boxes that aren't available elsewhere, or done in a way that's unique. This could be something as simple as a brand logo sticker. This sense of exclusivity adds value and makes your subscription service more attractive.

 Early Access: Offer early access to new products or special editions to your subscribers. This creates urgency and encourages people to sign up for your subscription box.

#### STEP 4: Use Feedback and Reviews to Improve Offerings:

- **Collect Customer Feedback:** Regularly ask your subscribers for reviews and suggestions. Use this feedback to refine your product selections, improve packaging, and enhance the overall customer experience.
- **Continuous Improvement:** Act on the feedback received to ensure your offerings are always aligned with customer expectations and preferences.

#### **Overview On The Subscription Box Method**

- 1. **Find Your Niche:** Determine the type of subscription box you want to offer and identify your target market. Research competitors and understand what makes your box unique.
- 2. **Source Products:** Select high-quality products that fit your theme. Consider using suppliers, wholesalers, or local artisans to fill your boxes. Platforms like Temu can be a valuable resource for sourcing affordable products.
- 3. **Create Your Subscription Boxes:** Design your subscription box offering, including detailed descriptions, high-quality images, and clear pricing. Focus on creating an appealing and cohesive theme for each box.
- 4. **Marketing and Promotion:** Utilize social media, email marketing, and other promotional tools to market your subscription box. Prelaunch campaigns can help build anticipation and gather early subscribers.
- 5. **Fulfillment and Shipping:** Establish a reliable process for packing and shipping your boxes. Ensure that your logistics are streamlined to handle orders efficiently and maintain customer satisfaction.
- 6. **Customer Engagement:** Maintain strong communication with your subscribers. Provide excellent customer service and encourage feedback to continuously improve your offerings.

# Marks The Spot

VIE STIED

# CHAPTER 6 HOST WORKSHOPS

NATUR!

LITI

Reod

Vam

DUTE

### **Chapter 6: Host Workshops**

Welcome to the Host Workshops chapter! Here, we'll explore how you can monetize your expertise by hosting workshops and classes using products sourced from Temu. Whether you're skilled in crafting, cooking, or any other hobby, you can create a platform to share your knowledge and earn money by teaching others.

### How To Create Your 'Temu' Product Based Workshops

#### Step 1: Identify Your Skills and Interests

Think about the hobbies or skills you enjoy and are good at. Here are a few examples to get you started:

- Crafting: Knitting, scrapbooking, DIY home decor
- Cooking: Baking, meal prepping, international cuisines
- Fitness: Yoga, pilates, home workouts
- Tech Skills: Coding, graphic design, video editing

#### Step 2: Create Engaging Workshop Content

Once you've chosen your topic, it's time to plan your workshop. Here's how:

- **Outline Your Workshop**: Break down your topic into simple, manageable sections. For example, if you're teaching knitting, you could start with basics like casting on and move to more advanced techniques.
- **Mix Up Your Materials**: Use a combination of text, videos, and interactive sessions to cater to different learning styles. Videos can demonstrate techniques, while handouts and quizzes reinforce learning.

#### Step 3: Promote Your Workshop

Getting people to join your workshop is crucial. Here's how to make it easy:

- **Use Social Media**: Post about your workshop on Facebook, Instagram, and Twitter. Share interesting snippets and behind-the-scenes looks to attract attention.
- **Partner with Others**: Collaborate with influencers or friends who can help spread the word.
- **Email Campaigns**: Send out emails to your contacts and encourage them to share with their friends.

#### Step 4: Offer Flexible Learning Options

Make your workshop accessible by offering both live and recorded sessions:

- **Live Sessions**: These allow for real-time interaction. Schedule a time that works for most people.
- **Recorded Sessions**: Provide recordings for those who can't attend live. This flexibility will help more people join your workshop.
- You can use Zoom to present it too, no need to get too fancy, just free Zoom account and open it up for people to join

#### Step 5: Provide Extra Resources

Enhance your workshop with additional materials:

- **Downloadable Guides**: Create handouts, worksheets, or recipe cards that participants can keep. This is a great opportunity to capture their email addresses if you haven't done it already
- **Resource Lists**: Share lists of recommended products, websites, or books related to your workshop.

#### Step 6: Source Products from Temu & Share Your Affiliate Link

Use Temu to find affordable and high-quality products for your workshops. For example, if you're running a cooking workshop, you can source cooking utensils and ingredients from Temu.

Provide your attendees with links to buy the products you use via your Temu affiliate link. This way, you can earn commissions on any products sold through your links.

#### **Additional Thoughts About Pricing**

You can offer your workshops for free or charge a fee. Here's a simple way to decide:

- **Free Workshops**: Great for building an audience and getting feedback.
- **Paid Workshops**: Charge a fee to add value and generate income. You can start with a small fee and increase it as you gain more experience.

#### **Creative Ideas for Hosting Workshops**

- Interactive Workshops: Include activities and hands-on tasks to keep attendees engaged.
- **Niche-Specific Workshops**: Tailor your workshops to specific interests like eco-friendly crafts or gourmet cooking.
- **Member-Only Workshops**: Create a membership program for exclusive access to premium content.
- **Hybrid Workshops**: Combine live and recorded elements to cater to all schedules.
- **Collaborative Workshops**: Partner with other experts to bring diverse perspectives.

# Morks The Spot

VIE STIED

out

## CHAPTER 7 BONUS BRAINSTORM

NATUR!

LILI

Reod

Vam

ADJE

### **Chapter 7: Bonus Brainstorm**

We've covered a lot, but once you get thinking you can create something pretty wild MANY different ways. Just have a look at a few of these ideas and see if you can come up with maybe even a combination of your own.

- 1. **Virtual Shopping Parties:** Host live virtual shopping events where you showcase your products in real-time. Encourage attendees to invite friends and offer exclusive discounts during the event. This creates a fun, interactive shopping experience and can significantly boost sales.
- 2. **DIY Kits and Tutorials:** Create DIY kits for your products along with detailed video tutorials. For example, if you sell baking supplies, offer kits that include all necessary ingredients and a step-by-step baking tutorial. This adds value to your products and can attract DIY enthusiasts.
- 3. **Personalized Products:** Offer customization options for your products. Personalized items like engraved jewelry, custom clothing, or bespoke home decor can command higher prices and appeal to customers looking for unique gifts. Buy cheap on Temu, customise and then sell personalized gifts.
- 4. Educational Content: Leverage your expertise by creating and selling educational content related to your products. This could include eBooks, online courses, or webinars. For instance, a seller of gardening supplies could offer a comprehensive guide to starting a home garden, then link to products in that book that you've bought from Temu and add your links to get their own.
- 5. **Pop-Up Shops, Events & Markets**: Organize pop-up shops or participate in virtual fairs and markets. These events can help you reach a broader audience and create a sense of urgency and excitement around your products.
- 6. **Themed Mystery Boxes:** Create themed mystery boxes using products sourced from Temu. Customers love the surprise element, and you can tailor these boxes to various interests like fitness, beauty, or home decor. We mentioned subscription boxes earlier, but you could make these as random once-off bundles for people interested in boho fashion, or mushroom growing etc.
- 7. **Virtual Consultation Services:** Offer virtual consultations related to your expertise. For example, if you're a home decor enthusiast, provide virtual styling sessions where clients can buy recommended products through your affiliate links.
- 8. **Host Virtual Challenges:** Organize virtual challenges that involve using products from Temu. For instance, a 30-day fitness challenge with Temu-sourced workout gear, with participants sharing their progress on social media.

- 9. **Gift-Wrapping Services:** Offer a gift-wrapping service for products bought through your Temu links. Especially popular during holiday seasons, this adds value and convenience for customers.
- 10. **Create Themed Photo Shoots:** Use Temu products to create themed photo shoots and share these visually appealing images on social media. Tagging the products and providing purchase links can drive traffic and sales.

# Morks The Spot

VIE STIED

30100

# CHAPTER 8 WRAPPING UP

NARUN]

LILI

Deod

Nam

DUTE

## Chapter 8: Wrapping Up

Congratulations on reaching the final chapter of "X Marks the Spot, Five Surprising App Money Hacks Revealed." We hope this book has provided you with valuable insights and practical strategies to make money using Temu.

Congratulations on reaching the end of "X Marks the Spot, Five Surprising App Money Hacks Revealed." This book has been a comprehensive guide to uncovering innovative ways to make money using Temu. Let's recap what you've learned in each chapter and provide some valuable resources to help you on your continued journey.

#### **Chapter 1: Introduction**

In the introduction, we explored the incredible potential of Temu as a platform for turning your passions into profitable ventures. We introduced you to the app's rapid growth, global reach, and massive user base, setting the stage for the strategies detailed in the following chapters.

#### **Chapter 2: Partner Program**

This chapter delved into Temu's Partner Program, explaining how you can earn commissions by promoting Temu products. You learned the steps to join the program, tips for effectively sharing your affiliate link, and strategies for creating engaging content that drives traffic and conversions.

#### **Chapter 3: Become A Seller**

We guided you through the process of becoming a seller on Temu, from registering your account to listing your products. You discovered how to leverage Temu's marketing tools, optimize your product listings, and offer competitive pricing to attract a broad customer base.

#### **Chapter 4: Playing Games**

This chapter uncovered the gamified elements of Temu, such as Fishland and Farmland. We explained how these games work, provided strategies for maximizing your rewards, and highlighted the importance of daily engagement and referrals to boost your earnings.

#### **Chapter 5: Subscription Boxes**

In the Subscription Boxes chapter, you learned how to create and sell curated subscription boxes using products sourced from Temu. We covered steps to identify your niche, source high-quality items, promote your service, and use customer feedback to continuously improve your offerings.

#### **Chapter 6: Host Workshops**

We explored how to monetize your expertise by hosting workshops and classes using Temu products. You learned how to plan and promote your workshops, offer both live and recorded sessions, provide additional resources, and share your Temu affiliate links to earn commissions.

#### **Chapter 7: Bonus Brainstorm**

In this creative chapter, we presented out-of-the-box ideas for maximizing your income on Temu. From virtual shopping parties and DIY kits to personalized products and virtual consultations, you discovered various innovative strategies to stand out and generate income.

#### **Resources and Important Links**

- Sign Up To Temu (my affiliate link): <u>https://temu.to/m/ur2y7q1zcez</u>
- Temu Partner Program: Sign Up Here
- Temu Seller Registration: Become a Seller
- X Marks The Spot Reseller/Rebranding Program: https://foxflowpro.com/x-marks-the-spot/vip-2

#### **Additional Tools and Platforms**

- Social Media Platforms: Use Facebook, Instagram, Twitter, and TikTok to promote your products and workshops.
- Email Marketing Services: Mailchimp, ConvertKit, and Sendinblue for building and engaging your email list.
- Managed For You Funnels & Email Lists: FunnelMates
- Video Conferencing Tools: Zoom and Google Meet for hosting live workshops.
- Payment Methods: PayPal and Stripe for secure transactions.

### **Final Thoughts**

We hope this book has inspired you to explore the various ways you can leverage Temu to generate income. Whether through the partner program, becoming a seller, playing games, creating subscription boxes, or hosting workshops, the opportunities are vast. Stay creative, stay persistent, and most importantly, enjoy the process.

Thank you for reading, and we wish you all the success in your entrepreneurial journey! Happy earning!